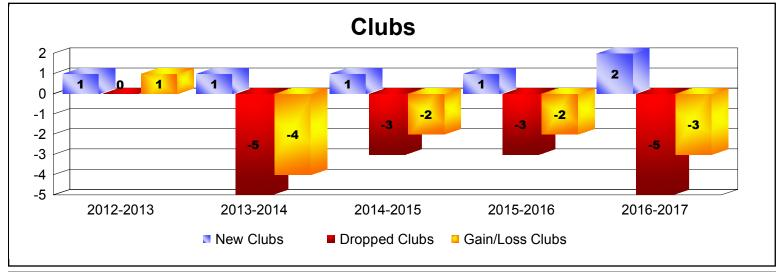
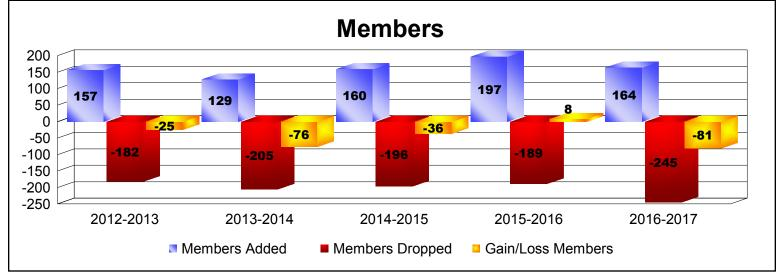
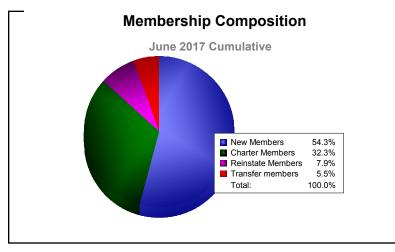
District 105 A

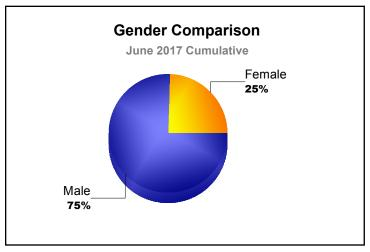
As of June 2017 Cumulative

Year	New Clubs	Dropped Clubs	Gain/ Loss Clubs	New Members	Charter Members	Reinstate Members	Transfer Members	Total Member Added	Total Members Dropped	Gain/ Loss Members
2012-2013	1	0	1	108	24	13	12	157	-182	-25
2013-2014	1	-5	-4	83	26	7	13	129	-205	-76
2014-2015	1	-3	-2	108	28	3	21	160	-196	-36
2015-2016	1	-3	-2	119	25	5	48	197	-189	8
2016-2017	2	-5	-3	89	53	13	9	164	-245	-81
Average	1	-3	-2	101	31	8	21	161	-203	-42









MBR0065 Page 1 of 1 7/21/2017 12:49:24PM